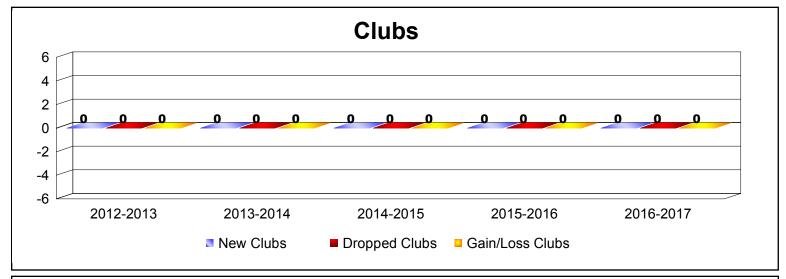
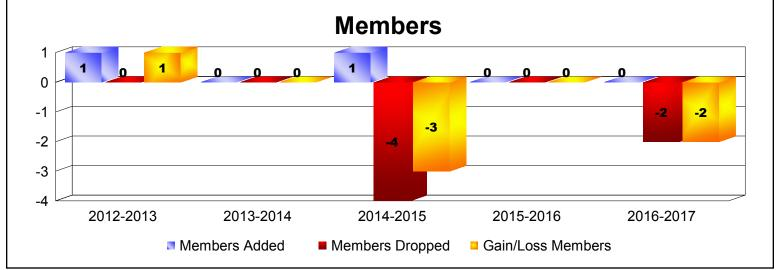
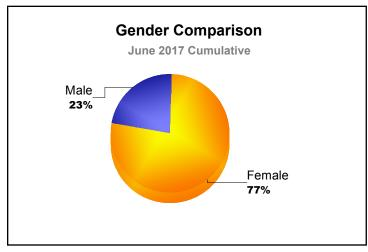
Year	New Clubs	Dropped Clubs	Gain/ Loss Clubs	New Members	Charter Members	Reinstate Members	Transfer Members	Total Member Added	Total Members Dropped	Gain/ Loss Members
2012-2013	0	0	0	1	0	0	0	1	0	1
2013-2014	0	0	0	0	0	0	0	0	0	0
2014-2015	0	0	0	1	0	0	0	1	-4	-3
2015-2016	0	0	0	0	0	0	0	0	0	0
2016-2017	0	0	0	0	0	0	0	0	-2	-2
Average	0	0	0	0	0	0	0	0	-1	-1




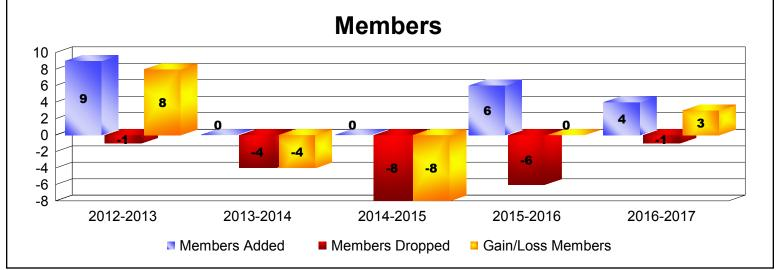


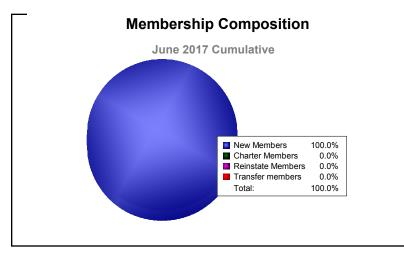


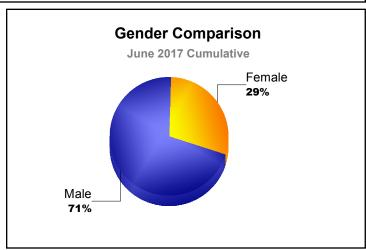


Year	New Clubs	Dropped Clubs	Gain/ Loss Clubs	New Members	Charter Members	Reinstate Members	Transfer Members	Total Member Added	Total Members Dropped	Gain/ Loss Members
2012-2013	0	0	0	9	0	0	0	9	-1	8
2013-2014	0	0	0	0	0	0	0	0	-4	-4
2014-2015	0	0	0	0	0	0	0	0	-8	-8
2015-2016	0	0	0	6	0	0	0	6	-6	0
2016-2017	0	0	0	4	0	0	0	4	-1	3
Average	0	0	0	4	0	0	0	4	-4	0



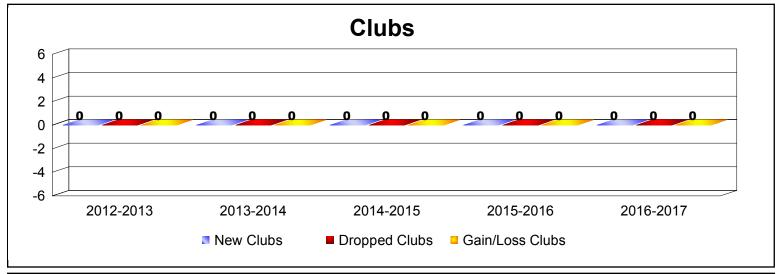


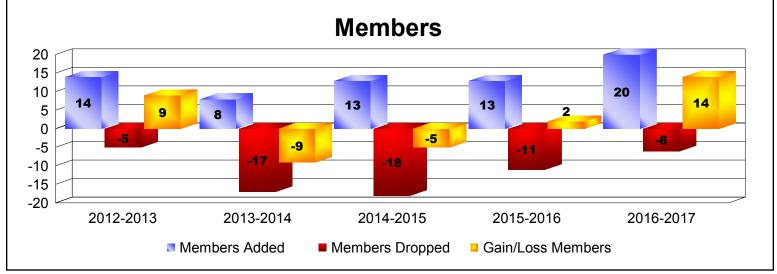


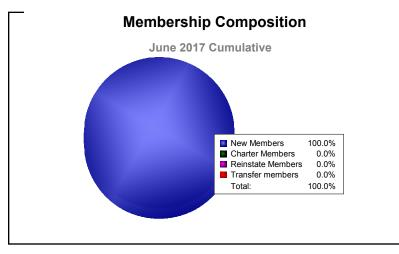


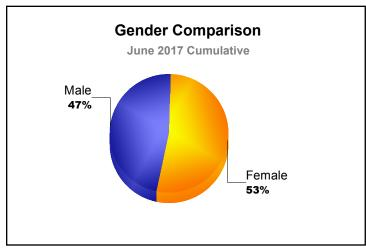
MBR0065 Page 2 of 17 7/21/2017 12:49:13PM

Year	New Clubs	Dropped Clubs	Gain/ Loss Clubs	New Members	Charter Members	Reinstate Members	Transfer Members	Total Member Added	Total Members Dropped	Gain/ Loss Members
2012-2013	0	0	0	13	0	0	1	14	-5	9
2013-2014	0	0	0	7	0	0	1	8	-17	-9
2014-2015	0	0	0	12	0	1	0	13	-18	-5
2015-2016	0	0	0	12	0	1	0	13	-11	2
2016-2017	0	0	0	20	0	0	0	20	-6	14
Average	0	0	0	13	0	0	0	14	-11	2



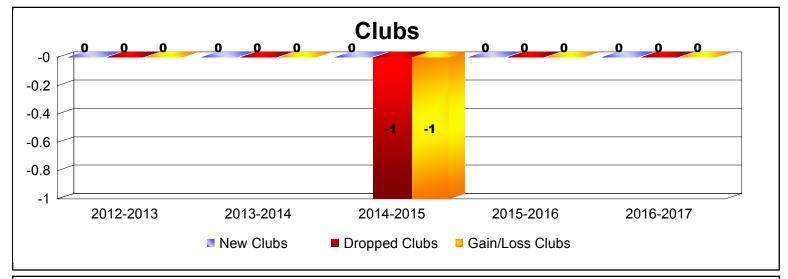


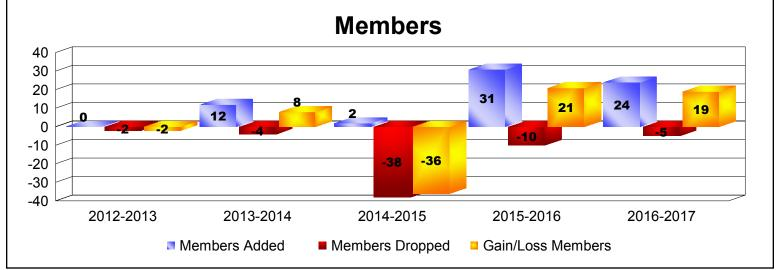





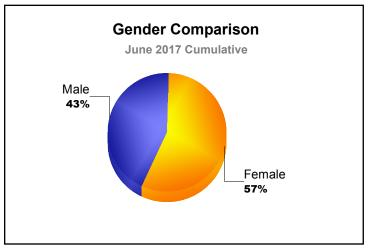
MBR0065 Page 3 of 17 7/21/2017 12:49:13PM

Year	New Clubs	Dropped Clubs	Gain/ Loss Clubs	New Members	Charter Members	Reinstate Members	Transfer Members	Total Member Added	Total Members Dropped	Gain/ Loss Members
2012-2013	0	0	0	0	0	0	0	0	-2	-2
2013-2014	0	0	0	12	0	0	0	12	-4	8
2014-2015	0	-1	-1	2	0	0	0	2	-38	-36
2015-2016	0	0	0	1	13	17	0	31	-10	21
2016-2017	0	0	0	24	0	0	0	24	-5	19
Average	0	0	0	8	3	3	0	14	-12	2



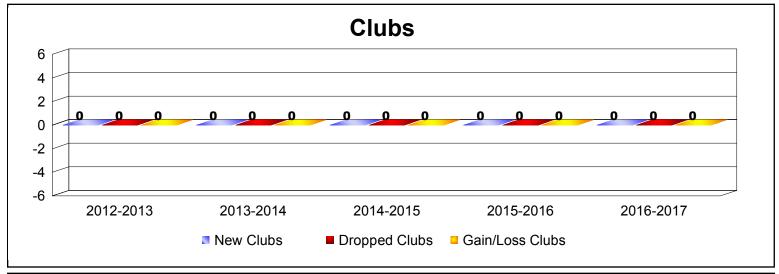


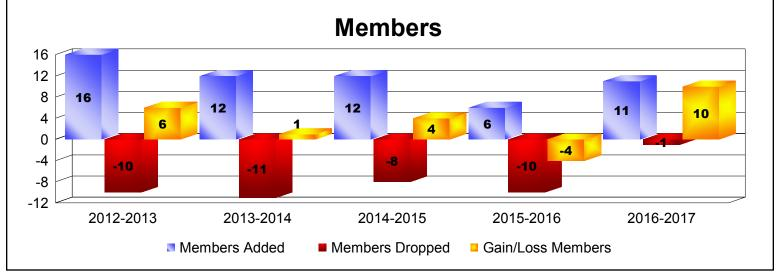


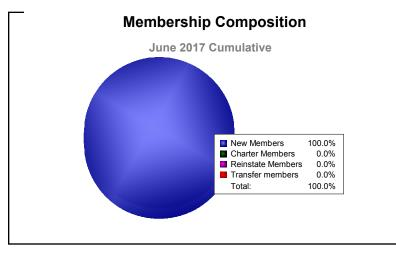


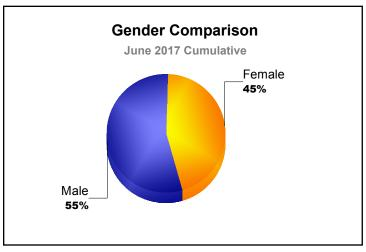
MBR0065 Page 4 of 17 7/21/2017 12:49:13PM

Year	New Clubs	Dropped Clubs	Gain/ Loss Clubs	New Members	Charter Members	Reinstate Members	Transfer Members	Total Member Added	Total Members Dropped	Gain/ Loss Members
2012-2013	0	0	0	16	0	0	0	16	-10	6
2013-2014	0	0	0	11	0	1	0	12	-11	1
2014-2015	0	0	0	12	0	0	0	12	-8	4
2015-2016	0	0	0	6	0	0	0	6	-10	-4
2016-2017	0	0	0	11	0	0	0	11	-1	10
Average	0	0	0	11	0	0	0	11	-8	3



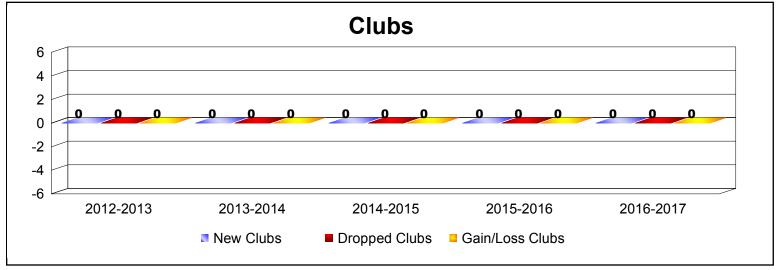


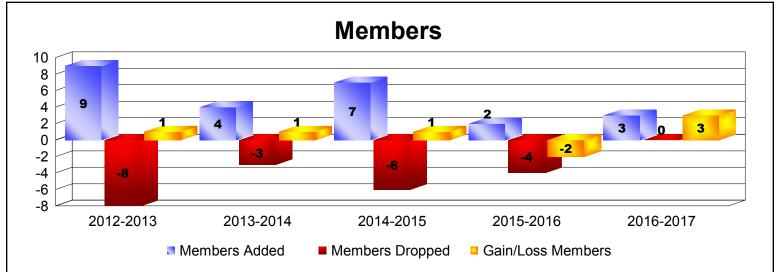


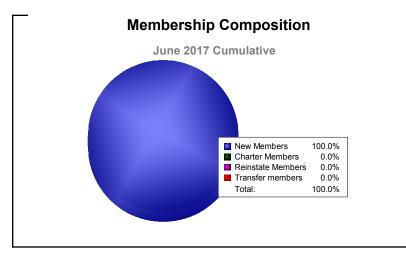


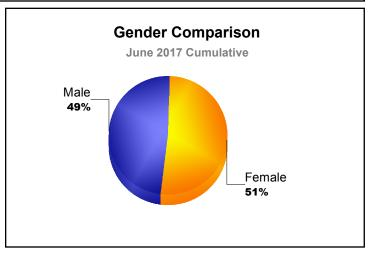
MBR0065 Page 5 of 17 7/21/2017 12:49:13PM

Year	New Clubs	Dropped Clubs	Gain/ Loss Clubs	New Members	Charter Members	Reinstate Members	Transfer Members	Total Member Added	Total Members Dropped	Gain/ Loss Members
2012-2013	0	0	0	9	0	0	0	9	-8	1
2013-2014	0	0	0	4	0	0	0	4	-3	1
2014-2015	0	0	0	7	0	0	0	7	-6	1
2015-2016	0	0	0	1	0	1	0	2	-4	-2
2016-2017	0	0	0	3	0	0	0	3	0	3
Average	0	0	0	5	0	0	0	5	-4	1



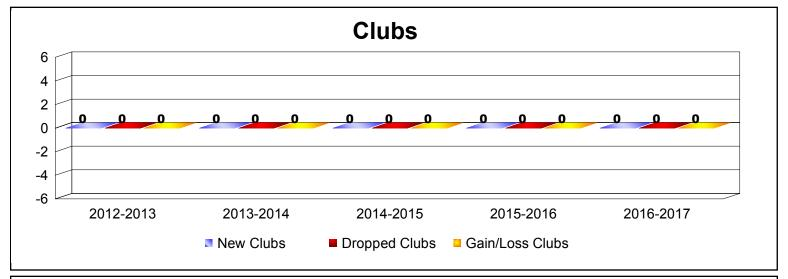


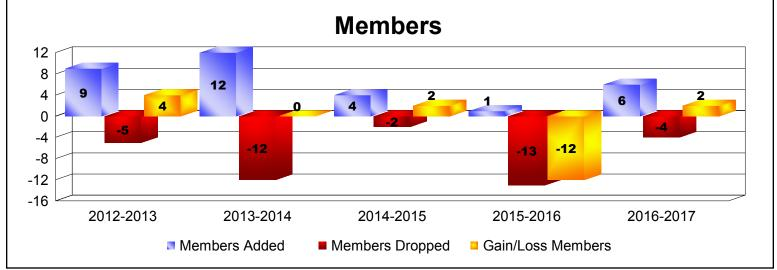


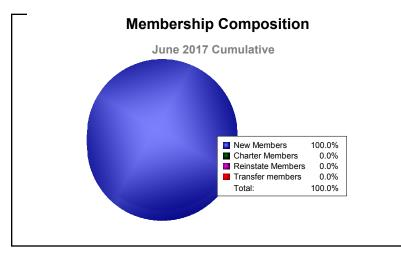


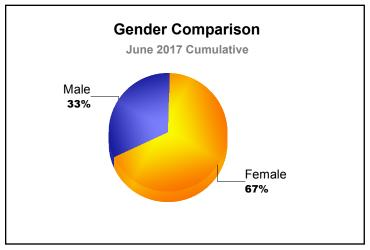
MBR0065 Page 6 of 17 7/21/2017 12:49:13PM

Year	New Clubs	Dropped Clubs	Gain/ Loss Clubs	New Members	Charter Members	Reinstate Members	Transfer Members	Total Member Added	Total Members Dropped	Gain/ Loss Members
2012-2013	0	0	0	9	0	0	0	9	-5	4
2013-2014	0	0	0	12	0	0	0	12	-12	0
2014-2015	0	0	0	3	0	1	0	4	-2	2
2015-2016	0	0	0	1	0	0	0	1	-13	-12
2016-2017	0	0	0	6	0	0	0	6	-4	2
Average	0	0	0	6	0	0	0	6	-7	-1

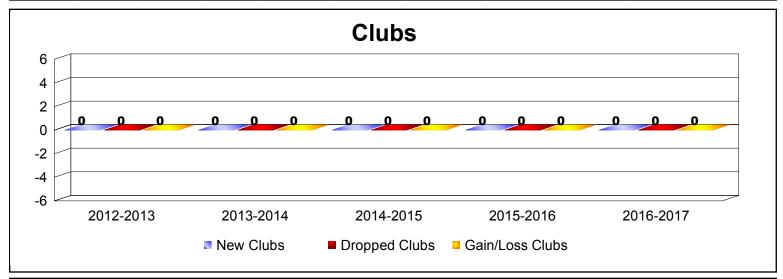


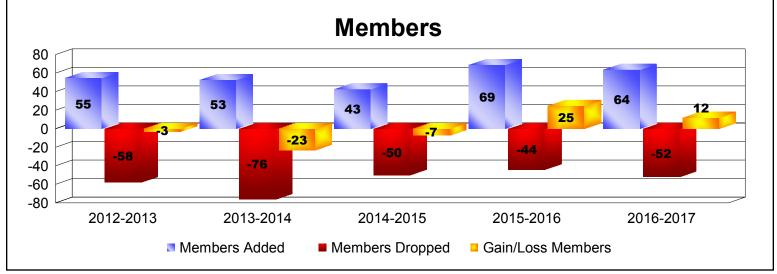


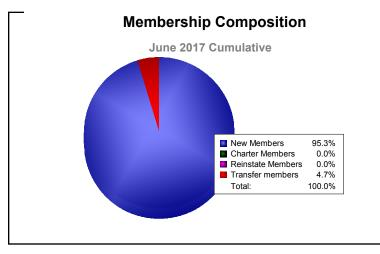


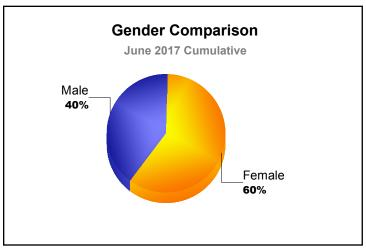


Year	New Clubs	Dropped Clubs	Gain/ Loss Clubs	New Members	Charter Members	Reinstate Members	Transfer Members	Total Member Added	Total Members Dropped	Gain/ Loss Members
2012-2013	0	0	0	53	1	1	0	55	-58	-3
2013-2014	0	0	0	51	0	1	1	53	-76	-23
2014-2015	0	0	0	34	0	5	4	43	-50	-7
2015-2016	0	0	0	69	0	0	0	69	-44	25
2016-2017	0	0	0	61	0	0	3	64	-52	12
Average	0	0	0	54	0	1	2	57	-56	1



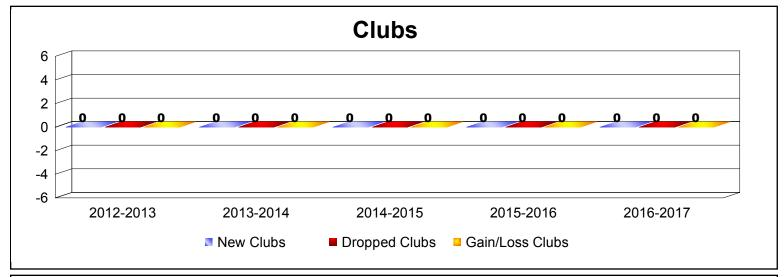


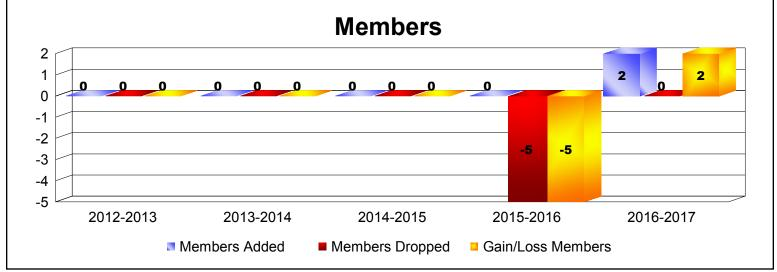


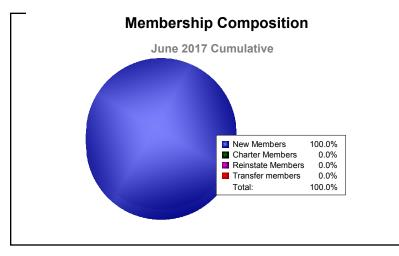


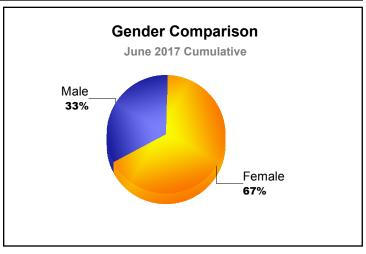
MBR0065 Page 8 of 17 7/21/2017 12:49:13PM

Year	New Clubs	Dropped Clubs	Gain/ Loss Clubs	New Members	Charter Members	Reinstate Members	Transfer Members	Total Member Added	Total Members Dropped	Gain/ Loss Members
2012-2013	0	0	0	0	0	0	0	0	0	0
2013-2014	0	0	0	0	0	0	0	0	0	0
2014-2015	0	0	0	0	0	0	0	0	0	0
2015-2016	0	0	0	0	0	0	0	0	-5	-5
2016-2017	0	0	0	2	0	0	0	2	0	2
Average	0	0	0	0	0	0	0	0	-1	-1

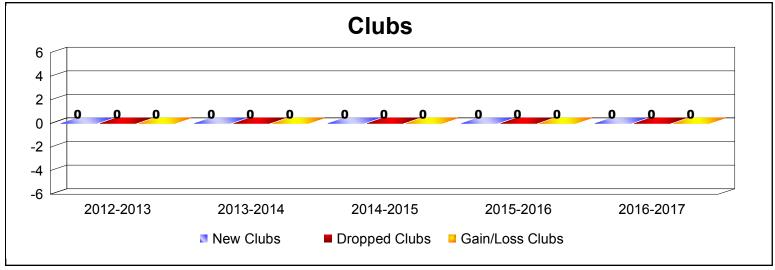


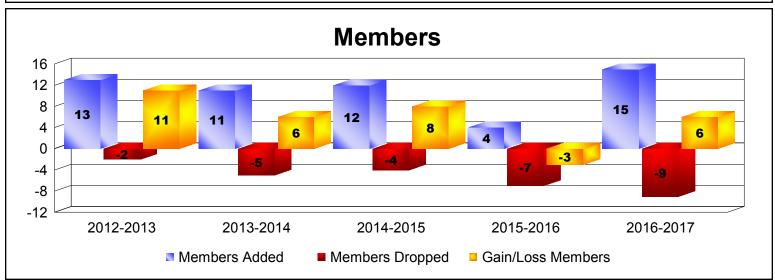




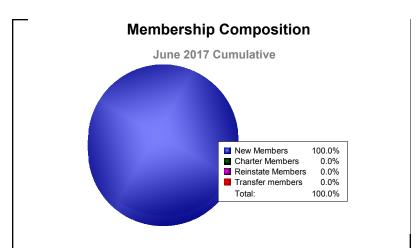


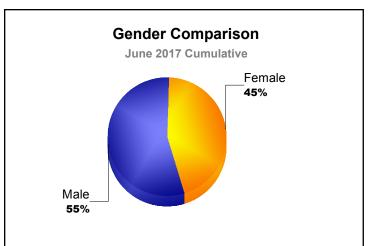
Year	New Clubs	Dropped Clubs	Gain/ Loss Clubs	New Members	Charter Members	Reinstate Members	Transfer Members	Total Member Added	Total Members Dropped	Gain/ Loss Members
2012-2013	0	0	0	5	0	1	0	6	-2	4
2012-2013	0	0	0	0	0	0	0	0	0	0
2012-2013	0	0	0	7	0	0	0	7	0	7
2013-2014	0	0	0	10	0	0	1	11	-2	9
2013-2014	0	0	0	0	0	0	0	0	0	0
2013-2014	0	0	0	0	0	0	0	0	-3	-3
2014-2015	0	0	0	0	0	0	1	1	-3	-2
2014-2015	0	0	0	0	0	0	0	0	0	0
2014-2015	0	0	0	11	0	0	0	11	-1	10
2015-2016	0	0	0	4	0	0	0	4	-2	2
2015-2016	0	0	0	0	0	0	0	0	0	0
2015-2016	0	0	0	0	0	0	0	0	-5	-5
2016-2017	0	0	0	8	0	0	0	8	-2	6
2016-2017	0	0	0	5	0	0	0	5	-5	0
2016-2017	0	0	0	2	0	0	0	2	-2	0
Average	0	0	0	3	0	0	0	4	-2	2






MBR0065 Page 10 of 17 7/21/2017 12:49:13PM

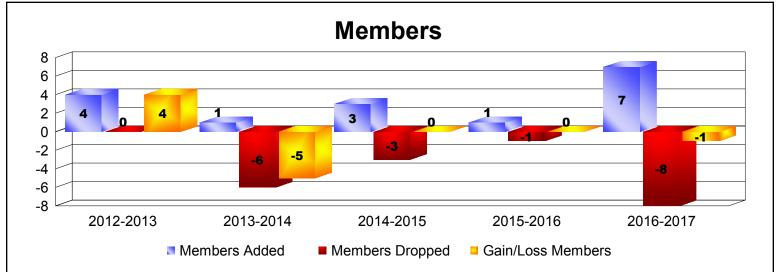


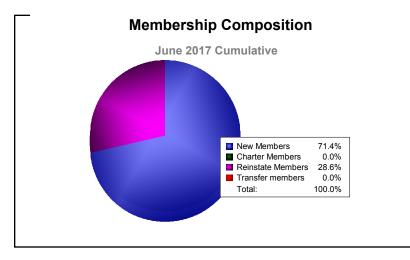


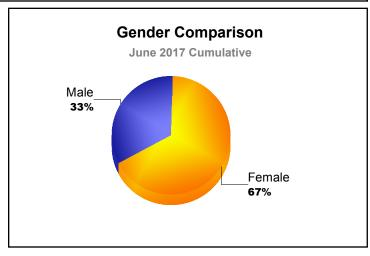
MBR0065 Page 11 of 17 7/21/2017 12:49:13PM

Year	New Clubs	Dropped Clubs	Gain/ Loss Clubs	New Members	Charter Members	Reinstate Members	Transfer Members	Total Member Added	Total Members Dropped	Gain/ Loss Members
2012-2013	0	0	0	4	0	0	0	4	0	4
2013-2014	0	0	0	0	0	0	1	1	-6	-5
2014-2015	0	0	0	3	0	0	0	3	-3	0
2015-2016	0	0	0	1	0	0	0	1	-1	0
2016-2017	0	0	0	5	0	2	0	7	-8	-1
Average	0	0	0	3	0	0	0	3	-4	0



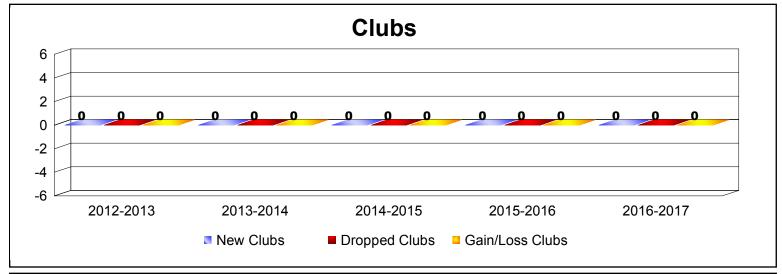


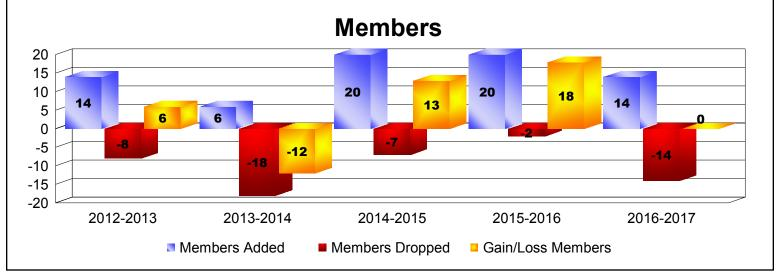


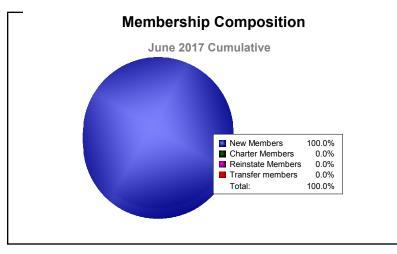


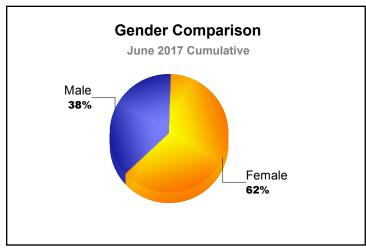
MBR0065 Page 12 of 17 7/21/2017 12:49:13PM

Year	New Clubs	Dropped Clubs	Gain/ Loss Clubs	New Members	Charter Members	Reinstate Members	Transfer Members	Total Member Added	Total Members Dropped	Gain/ Loss Members
2012-2013	0	0	0	14	0	0	0	14	-8	6
2013-2014	0	0	0	6	0	0	0	6	-18	-12
2014-2015	0	0	0	18	0	1	1	20	-7	13
2015-2016	0	0	0	20	0	0	0	20	-2	18
2016-2017	0	0	0	14	0	0	0	14	-14	0
Average	0	0	0	14	0	0	0	15	-10	5



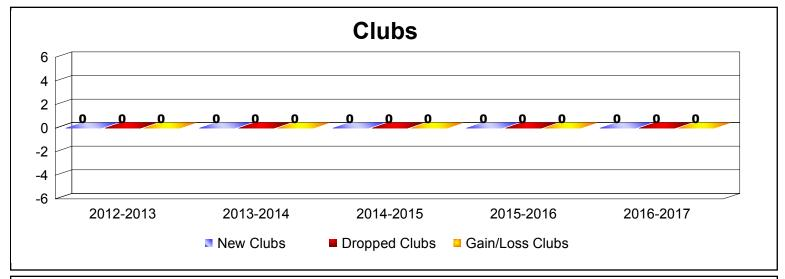


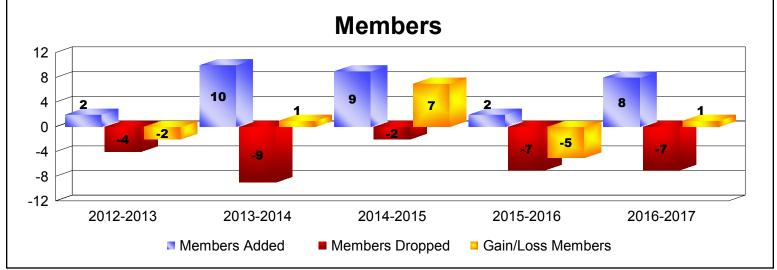


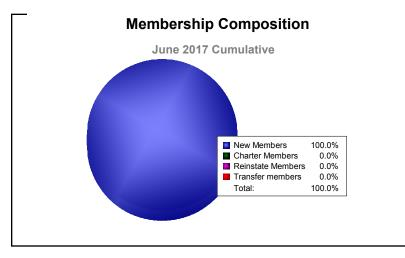


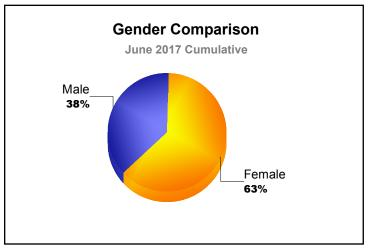
MBR0065 Page 13 of 17 7/21/2017 12:49:13PM

Year	New Clubs	Dropped Clubs	Gain/ Loss Clubs	New Members	Charter Members	Reinstate Members	Transfer Members	Total Member Added	Total Members Dropped	Gain/ Loss Members
2012-2013	0	0	0	2	0	0	0	2	-4	-2
2013-2014	0	0	0	10	0	0	0	10	-9	1
2014-2015	0	0	0	8	1	0	0	9	-2	7
2015-2016	0	0	0	2	0	0	0	2	-7	-5
2016-2017	0	0	0	8	0	0	0	8	-7	1
Average	0	0	0	6	0	0	0	6	-6	0






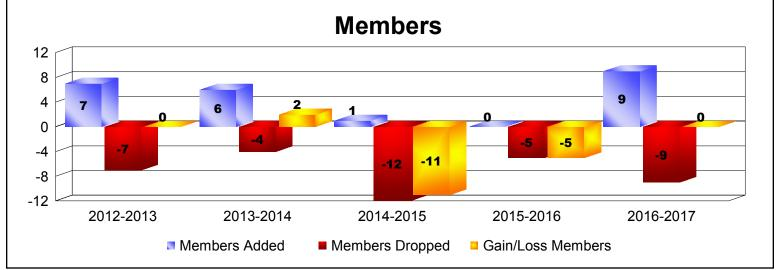


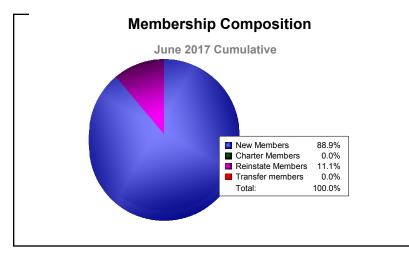


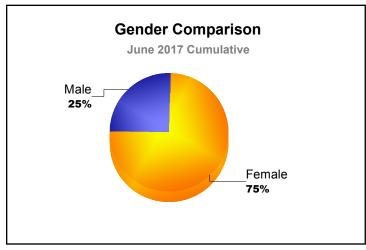
MBR0065 Page 14 of 17 7/21/2017 12:49:13PM

Year	New Clubs	Dropped Clubs	Gain/ Loss Clubs	New Members	Charter Members	Reinstate Members	Transfer Members	Total Member Added	Total Members Dropped	Gain/ Loss Members
2012-2013	0	0	0	7	0	0	0	7	-7	0
2013-2014	0	0	0	6	0	0	0	6	-4	2
2014-2015	0	0	0	1	0	0	0	1	-12	-11
2015-2016	0	0	0	0	0	0	0	0	-5	-5
2016-2017	0	0	0	8	0	1	0	9	-9	0
Average	0	0	0	4	0	0	0	5	-7	-3





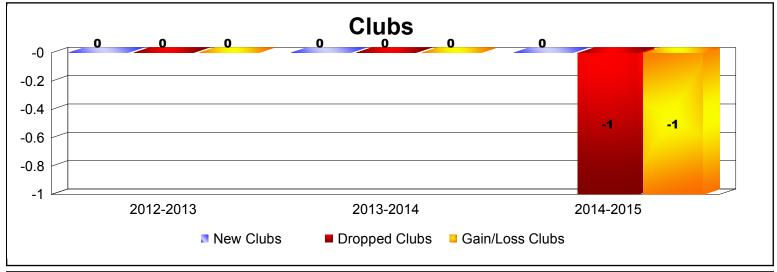


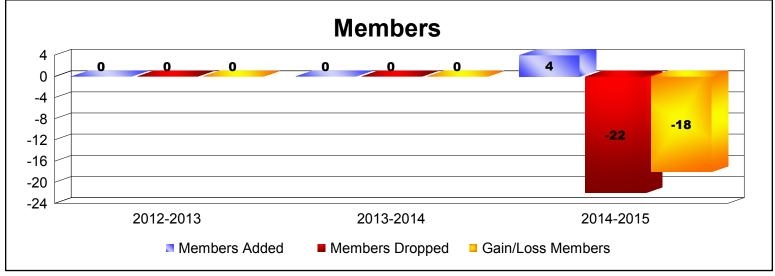


MBR0065 Page 15 of 17 7/21/2017 12:49:13PM

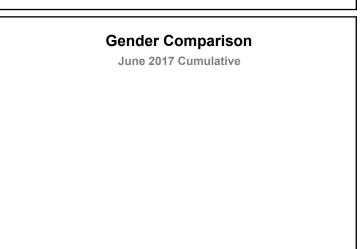
District 60 B JAMAICA As of June 2017 Cumulative

Year	New Clubs	Dropped Clubs	Gain/ Loss Clubs	New Members	Charter Members	Reinstate Members	Transfer Members	Total Member Added	Total Members Dropped	Gain/ Loss Members
2012-2013	0	0	0	0	0	0	0	0	0	0
2013-2014	0	0	0	0	0	0	0	0	0	0
2014-2015	0	-1	-1	4	0	0	0	4	-22	-18
Average	0	0	0	1	0	0	0	1	-7	-6



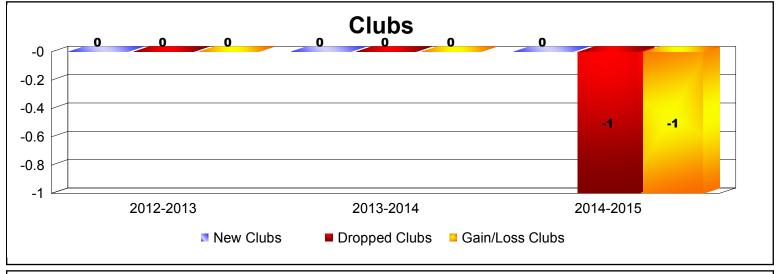


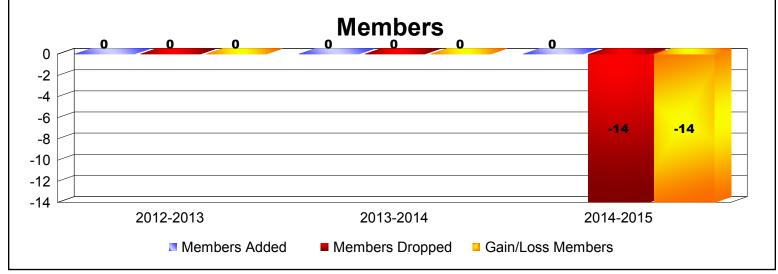





MBR0065 Page 16 of 17 7/21/2017 12:49:13PM

Year	New Clubs	Dropped Clubs	Gain/ Loss Clubs	New Members	Charter Members	Reinstate Members	Transfer Members	Total Member Added	Total Members Dropped	Gain/ Loss Members
2012-2013	0	0	0	0	0	0	0	0	0	0
2013-2014	0	0	0	0	0	0	0	0	0	0
2014-2015	0	-1	-1	0	0	0	0	0	-14	-14
Average	0	0	0	0	0	0	0	0	-5	-5









MBR0065 Page 17 of 17 7/21/2017 12:49:13PM